

## Ficus macrophylla



T11238 Ficus macrophylla



T11238 Ficus macrophylla



T11238 Ficus macrophylla



T11238 Ficus macrophylla




T11238 Ficus macrophylla




Werribee Park trees - 133




Werribee Park trees - 126




Werribee Park trees - 122




Werribee Park trees - 124




Werribee Park trees - 128



Werribee Park trees - 129



Werribee Park trees - 131



Werribee Park trees - 125

---

## Location

Werribee Park Mansion, 320 K Road,, WERRIBEE VIC 3030 - Property No T11238

## Municipality

WYNDHAM CITY

## Level of significance

State

## Heritage Listing

National Trust

---

## Statement of Significance

Last updated on - March 2, 2023

### What is significant?

Contribution to landscape of historic garden

Outstanding size

Aesthetic value

Outstanding example of species

This Moreton Bay Fig (*Ficus macrophylla*) is a very attractive specimen due primarily to its extensive canopy which touches the ground. The specimen is growing close to the edge of a particularly fine example of a bluestone HaHa Wall . The semi-circular structure is located in front of an old cottage to the rear of the Mansion. This Moreton Bay Fig (*Ficus macrophylla*) was first classified by the National Trust as Regionally significant in 1985. Since then the tree has grown to large proportions, and is a very significant landmark at Werribee Park. Its proportions and aesthetic beauty make it of State significance.

Measurements: 05/1985

Spread (m): 24.6

Girth (m): 6.75

Height (m): 15.3

Estimated Age (yrs): 110

Condition: Good

Measurements: 14/11/2011

Spread (m): N-S 32.2, E-W 30.3

Girth (m):12at 1.4m

Height (m): 16.8

Condition: Excellent

Measurements: 08/12/2022

Spread (m): N-S 37.6, E-W 37.6

Girth (m): 9.5

Height (m): 19.5

Condition: Excellent

Access: Unrestricted  
Classified: 13/06/1985  
Upgraded: 05/03/2012  
**How is it significant?**

Contribution to landscape of historic garden  
Outstanding size  
Aesthetic value  
Outstanding example of species

This Moreton Bay Fig (*Ficus macrophylla*) is a very attractive specimen due primarily to its extensive canopy which touches the ground. The specimen is growing close to the edge of a particularly fine example of a bluestone HaHa Wall . The semi-circular structure is located in front of an old cottage to the rear of the Mansion. This Moreton Bay Fig (*Ficus macrophylla*) was first classified by the National Trust as Regionally significant in 1985. Since then the tree has grown to large proportions, and is a very significant landmark at Werribee Park. Its proportions and aesthetic beauty make it of State significance.

Measurements: 05/1985  
Spread (m): 24.6  
Girth (m): 6.75  
Height (m): 15.3  
Estimated Age (yrs): 110  
Condition: Good

Measurements: 14/11/2011  
Spread (m): N-S 32.2, E-W 30.3  
Girth (m): 12 at 1.4m  
Height (m): 16.8  
Condition: Excellent

Measurements: 08/12/2022  
Spread (m): N-S 37.6, E-W 37.6  
Girth (m): 9.5  
Height (m): 19.5  
Condition: Excellent

Access: Unrestricted  
Classified: 13/06/1985  
Upgraded: 05/03/2012  
**Why is it significant?**

Contribution to landscape of historic garden  
Outstanding size  
Aesthetic value  
Outstanding example of species

This Moreton Bay Fig (*Ficus macrophylla*) is a very attractive specimen due primarily to its extensive canopy which touches the ground. The specimen is growing close to the edge of a particularly fine example of a bluestone HaHa Wall . The semi-circular structure is located in front of an old cottage to the rear of the Mansion. This Moreton Bay Fig (*Ficus macrophylla*) was first classified by the National Trust as Regionally significant in 1985. Since then the tree has grown to large proportions, and is a very significant landmark at Werribee Park. Its proportions and aesthetic beauty make it of State significance.

Measurements: 05/1985  
Spread (m): 24.6  
Girth (m): 6.75  
Height (m): 15.3  
Estimated Age (yrs): 110

Condition: Good

Measurements: 14/11/2011

Spread (m): N-S 32.2, E-W 30.3

Girth (m): 12 at 1.4m

Height (m): 16.8

Condition: Excellent

Measurements: 08/12/2022

Spread (m): N-S 37.6, E-W 37.6

Girth (m): 9.5

Height (m): 19.5

Condition: Excellent

Access: Unrestricted

Classified: 13/06/1985

Upgraded: 05/03/2012

Other Names      Moreton Bay Fig,

Hermes Number    70742

Property Number

---

*This place/object may be included in the Victorian Heritage Register pursuant to the Heritage Act 2017. Check the Victorian Heritage Database, selecting 'Heritage Victoria' as the place source.*

*For further details about Heritage Overlay places, contact the relevant local council or go to Planning Schemes Online <http://planningschemes.dpcd.vic.gov.au/>*